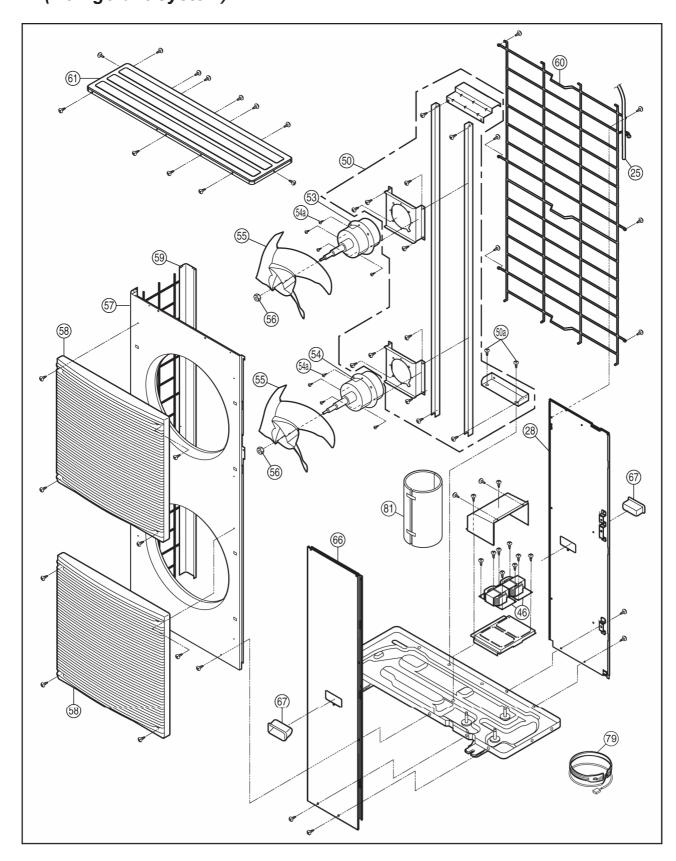
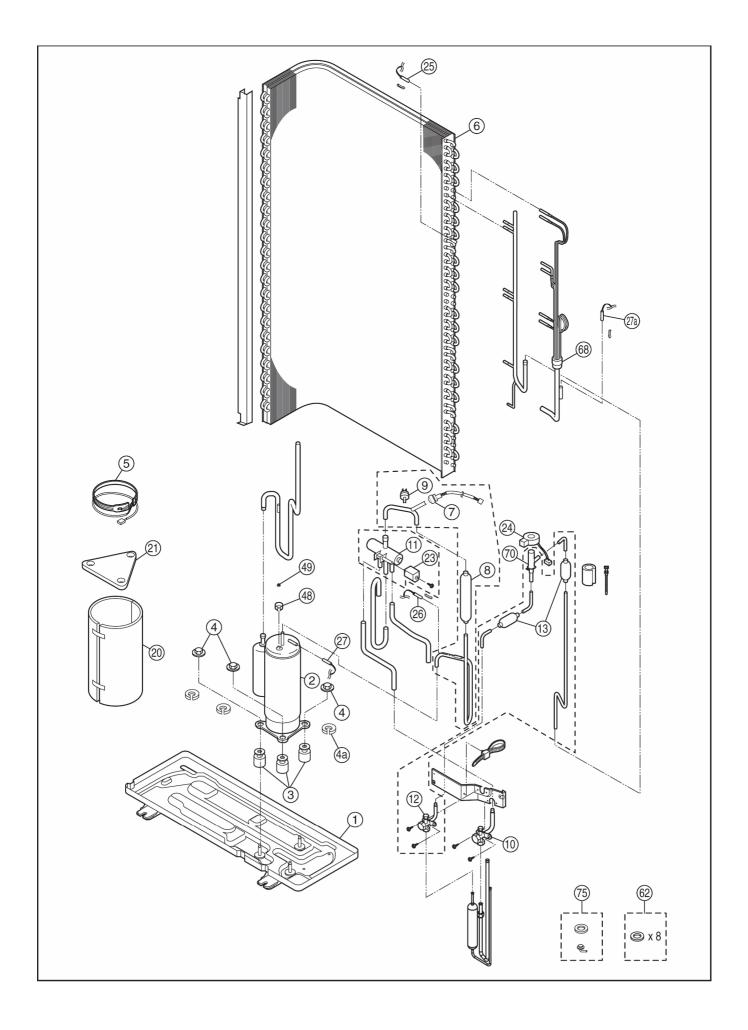
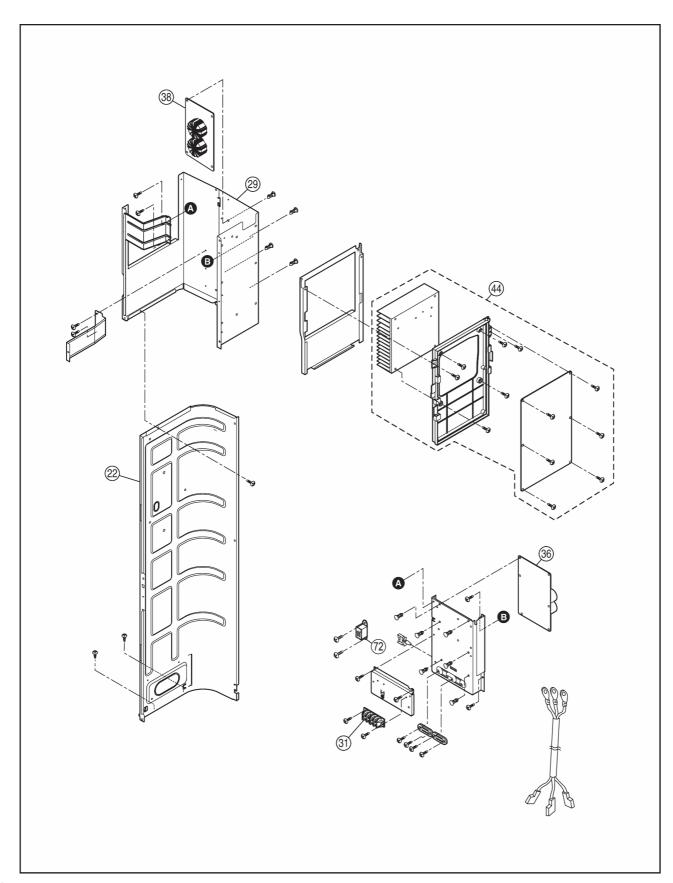
19. Exploded View and Replacement Parts List

19.1 WH-MDC09C3E5 WH-MDC12C6E5 WH-MDC14C6E5 WH-MDC09C3E5-1 WH-MDC12C6E5-1 WH-MDC14C6E5-1 WH-MDC16C6E5-1) (Refrigerant System)







Note:

The above exploded view is for the purpose of parts disassembly and replacement. The non-numbered parts are not kept as standard service parts.

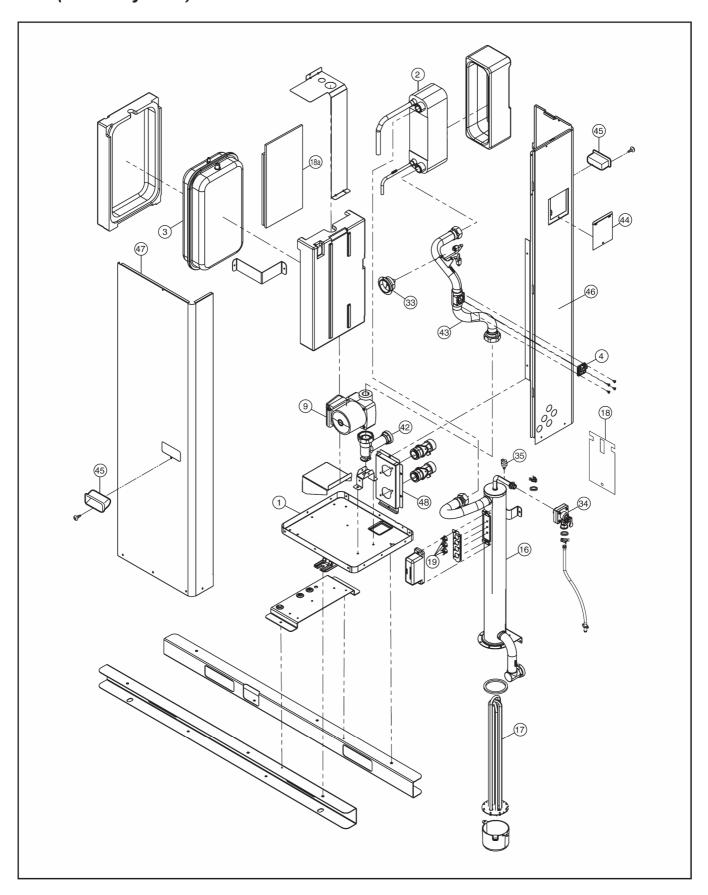
< Model: Refrigerant System >

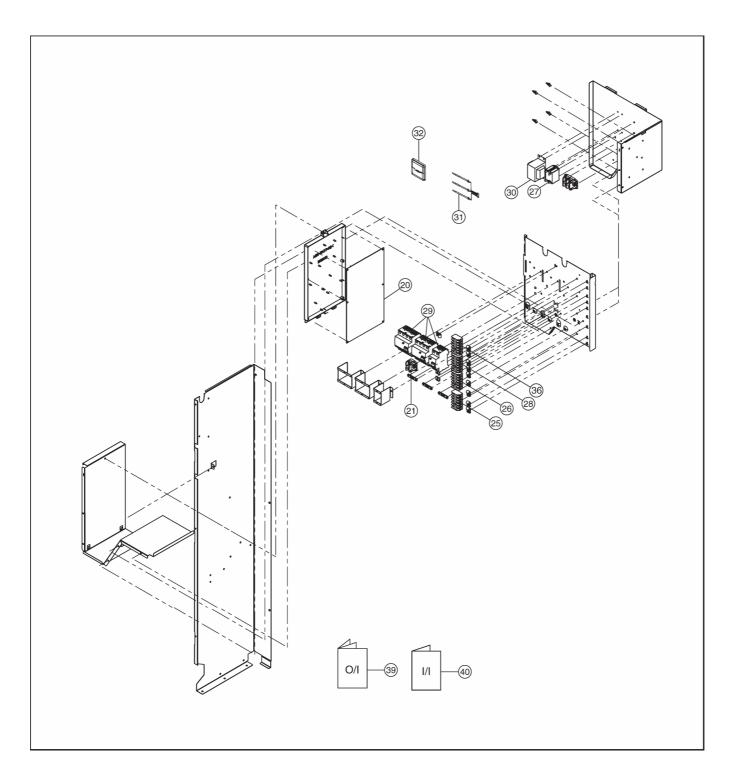
REF. NO.	DESCRIPTION & NAME	QTY.	WH-MDC09C3E5 (WH- MDC09C3E5-1)	WH-MDC12C6E5 (WH- MDC12C6E5-1)	WH-MDC14C6E5 (WH- MDC14C6E5-1)	WH-MDC16C6E5 (WH- MDC16C6E5-1)	REMARKS
1	BASE PAN ASS'Y	1	CWD52K1276	←	←	←	
2	COMPRESSOR	1	5JD420XAA22	←	←	←	0
3	ANTI-VIBRATION BUSHING	3	CWH50055	←	←	←	
4	NUT FOR COMP. MOUNT.	3	CWH561049	←	←	←	
4a	PACKING	3	CWB811017	←	←	←	
5	CRANKCASE HEATER	1	CWA341053	←	←	←	
6	CONDENSER COMPLETE	1	CWB32C3035	←	←	←	
7	HIGH PRESSURE SENSOR	1	CWA50C2570	←	←	←	
8	DISCHARGE MUFFLER	1	CWB121014	←	←	←	
9	PRESSURE SWITCH	1	CWA101013	←	←	←	
10	3-WAYS VALVE (GAS)	1	CWB011700	←	←	←	
11	4-WAYS VALVE	1	CWB001046	←	←	←	
12	3-WAYS VALVE (LIQUID)	1	CWB011699	←	←	←	
13	STRAINER	2	CWB111032	←	←	←	
20	SOUND PROOF MATERIAL - COMP	1	CWG302265	←	←	←	
21	SOUND PROOF MATERIAL SOUND-PROOF BOARD	1	CWG302266	←	←	←	
22	ASS'Y V-COIL COMPLETE –	1	CWH15K1019	←	←	←	
23	4-WAYS VALVE V-COIL COMPLETE – EXP.	1	CWA43C2169J	←	←	←	0
24	VALVE	1	CWA43C2385	←	←	←	0
25	SENSOR-OD TEMP./COIL	1	CWA50C2730	←	←	←	
26	SENSOR-COMP. DISCHARGE	1	CWA50C2576	←	←	←	
27	SENSOR-COMP.TOP	1	CWA50C2629	←	←	←	
27a	SENSOR-COMP.DEF.	1	CWA50C2577	←	←	←	
28	CABINET REAR PLATE	1	CWE02K1019A	←	←	←	
29	CONTROL BOARD CASING	1	CWH10K1049	←	←	←	
31	TERMINAL BOARD ASS'Y	1	CWA28K1213	←	←	←	
36	ELECTRONIC CONTROLLER (CAPACITOR) ELECTRONIC CONTROLLER	1	CWA746169	←	←	←	0
38	(NOISE FILTER)	1	CWA745446	←	←	←	0
44	ELECTRONIC CONTROLLER (MAIN)	1	CWA73C4888R	CWA73C4890R	CWA73C4892R	CWA73C4894R	0
46	REACTOR	2	G0C592J00005	←	←	←	
48	TERMINAL COVER	1	CWH171039A	←	←	←	
49	NUT FOR TERMINAL COVER	1	CWH7080300J	←	←	←	
50	BRACKET FAN MOTOR	1	CWD54K1024	←	←	←	
50a	SCREW- BRACKET FAN MOTOR	2	CWH551040J	←	←	←	
53	FAN MOTOR (UPPER)	1	EHDS80AAC	←	←	←	0
54	FAN MOTOR (LOWER)	1	EHDS80BAC	←	←	←	0
54a	SCREW-FAN MOTOR	8	CWH551323	←	←	←	
55	PROPELLER FAN	2	CWH00K1006	←	←	←	
56	NUT for PROPELLER FAN	2	CWH561092	←	←	←	
57	CABINET FRONT PLATE	1	CWE061098A	←	←	←	
58	DISCHARGE GRILLE	2	CWE201073	←	←	←	
59	CABINET SIDE PLATE	1	CWE04K1023A	←	←	←	
60	WIRE NET CABINET TOP PLATE	1	CWD041103A CWE03C1105	← ←	←	← ←	
	COMPLETE ACCESSORY COMPLETE						
62	ACCESSORY COMPLETE	1	CWE0613744	←	←	←	
66	CABINET FRONT PLATE HANDLE	2	CWE061274A CWE161014	← ←	← ←	← ←	
68	TUBE ASS'Y (CAPILLARY	1	CWE101014 CWT07K1541	← ←	← ←	← ←	
00	TUBE)	'	OVV10/101041	_	_	_	<u> </u>

REF. NO.	DESCRIPTION & NAME	QTY.	WH-MDC09C3E5 (WH- MDC09C3E5-1)	WH-MDC12C6E5 (WH- MDC12C6E5-1)	WH-MDC14C6E5 (WH- MDC14C6E5-1)	WH-MDC16C6E5 (WH- MDC16C6E5-1)	REMARKS
70	EXPANSION VALVE	1	CWB051028	←	←	←	
72	ELECTRO MAGNETIC SWITCH	1	K6C1AYY00003	←	←	←	
75	ACCESSORY CO. (DRAIN ELBOW)	1	CWG87C2030	←	←	←	
79	CRANKCASE HEATER (BASE PAN)	1	CWA341071	←	←	←	
81	SOUND PROOF MATERIAL	1	CWG302599	←	←	←	

- (Note)
 All parts are supplied from PAPAMY, Malaysia (Vendor Code: 00029488).
 "O" marked parts are recommended to be kept in stock.

19.2 WH-MDC09C3E5 WH-MDC12C6E5 WH-MDC14C6E5 WH-MDC09C3E5-1 WH-MDC12C6E5-1 WH-MDC14C6E5-1 WH-MDC16C6E5-1) (Water System)





Note:

The above exploded view is for the purpose of parts disassembly and replacement. The non-numbered parts are not kept as standard service parts.

< Model: Water System >

REF.	DESCRIPTION & NAME	QTY.	WH-MDC09C3E5 (WH-	WH-MDC12C6E5 (WH-	(WH-	WH-MDC16C6E5 (WH-	REMARKS
1	BASE PAN	1	MDC09C3E5-1) CWD52K1242	MDC12C6E5-1) ←	MDC14C6E5-1) ←	MDC16C6E5-1) ←	
2	HOT WATER COIL-COMPLETE	1	CWB90C1046	←	←	←	0
3	RECEIVER	1	CWB141039	←	←	←	
4	FLOAT (FLOW SWITCH)	1	CWB601008	←	←	←	0
9	PUMP	1	CWB532096	←	←	←	0
16	BOTTLE COMPLETE	1	CWH90C0034	CWH90C0033	←	←	
17	HEATER ASS'Y	1	CWA34K1026	CWA34K1025	←	←	0
18	SOUND PROOF MATERIAL	1	CWG302593	CWG302592	←	←	
18a	SOUND PROOF MATERIAL	1	CWG302594	←	←	←	
19	THERMOSTAT	2/3	CWA151065	←	←	←	0
20	ELECTRONIC CONTROLLER - MAIN	1	CWA73C6737R	CWA73C6738R	CWA73C6739R	CWA73C6740R	0
21	TERMINAL BOARD ASS'Y	1	CWA28K1200	←	←	←	
25	TERMINAL BOARD ASS'Y	1	CWA28K1211	←	←	←	
26	TERMINAL BOARD ASS'Y	1	CWA28K1221	←	←	←	
27	ELECTRO MAGNETIC SWITCH	1	K6C1AYY00004	←	←	←	0
28	TERMINAL BOARD ASS'Y	1	CWA28K1222	←	←	←	
29	RESIDUAL CURRENT CIRCUIT BREAKER	2/3	CWA181005	←	←	←	0
30	TRANSFORMER-COMPLETE	1	CWA40C1096	←	←	←	0
31	SENSOR-COMPLETE	1	CWA50C2749	←	←	←	0
32	REMOTE CONTROL COMPLETE	1	CWA75C4020	←	←	←	0
33	PRESSURE GAUGE	1	CWB070001	←	←	←	0
34	PRESSURE RELIEF VALVE	1	CWB621092	←	←	←	0
35	PRESSURE RELIEF VALVE	1	CWB621094	←	←	←	
36	TERMINAL BOARD ASS'Y	1	CWA28K1232	←	←	←	
39	OPERATING INSTRUCTION	1	CWF568651	←	←	←	
40	INSTALLATION INSTRUCTION	1	CWF615444	←	←	←	
42	TUBE CONNECTOR- COMPLETE	1	CWT29C1050	←	←	←	
43	TUBE CONNECTOR- COMPLETE	1	CWT29C1064	←	←	←	
44	CONTROL BOARD COVER	1	CWH131420A	←	←	←	
45	HANDLE	2	CWE161014	←	←	←	
46	CABINET SIDE PLATE ASS'Y	1	CWE04K1060A	←	←	←	
47	CABINET FRONT PLATE	1	CWE061275A	←	←	←	
48	HOLDER COUPLING	1	CWH351181A	←	←	←	

(Note)

- All parts are supplied from PAPAMY, Malaysia (Vendor Code: 00029488).
- "O" marked parts are recommended to be kept in stock.